Meta-Analysis of Dimension of Autonomy on the Psychological Well-Being Measurement in Indonesia

by Heliany Kiswantomo, Ria Wardani

Submission date: 24-Aug-2021 11:02AM (UTC+0700) Submission ID: 1635135908 File name: Meta-analysis_of_2.pdf (241.76K) Word count: 5896 Character count: 32697 Kiswantomo, H. & Wardani, R. (2021). Meta-analysis of dimension of autonomy on the psychological well-Being measurement in Indonesia. *Indigenous: Jurnal Ilmiah Psikologi*, 6(2). 25-36 doi: http://dx.doi.org/10.23917/indigenous.v6i2.11945

Meta-Analysis of Dimension of Autonomy on the Psychological Well-Being Measurement in Indonesia

Heliany Kiswantomo¹, Ria Wardani²

Fakultas Psikologi, Universitas Kristen Maranatha^{1,2}

heliany.kiswantomo@psy.maranatha.edu1, ria.wardani@psy.maranatha.edu2

Submitted: 25 August 2020	Accepted: 15 June 2021	Published: 31 July 2021
---------------------------	------------------------	-------------------------

Abstract. Since it was raised more than two decades ago, research on Psychological Well-Being (PWB) in Indonesia has invited many interested people to follow up. This situation is in line with the development of the overall orientation of Positive Psychology as a form of renewal from conventional psychological orientation. A large number of PWB studies carried out in Indonesia provides quite broad theoretical and practical implications. In general, the data obtained through these studies use group norms on respondents who are relatively small in size, so that their findings are not accurate in providing a description of PWB in the group of respondents studied. Among the six dimensions psychological well-being (self-acceptance, personal growth, positive relations with others, purpose in life, environmental mental mastery, and autonomy), dimensions autonomy often show findings with lower scores than other dimensions. The purpose of this study was to find a profile of the dimensions of autonomy. The research method used is a meta-analysis and confirmation analysis of approximately 100 results of existing research, with a respondent size of around 3,000 people. After getting the score standard autonomy from the meta-analysis study, it will be continued by distributing the PWB questionnaire to around 844 respondents emerging adulthood. This research moved from the basic assumption that Indonesian culture was different from a western culture where the initial research of this PWB was developed. These cultural differences will then form different behaviors in displaying dimensions autonomy in everyday life

Keywords: autonomy; meta-analysis; positive psychology; psychological well-being, emerging adulthood.

INTRODUCTION

The focus of mental health research and practice puts a spotlight on overcoming pathological cases, such as depression and anxiety, which is often accompanied by prevention measures, has been ongoing for a long time (Huppert & So, 2013). Implicitly, it is assumed that well-being will be perceived if pathology is not present (Huppert & So, 2013). Over time, however, more and more evidence indicates that a high welfare level is excellent for the lives of individuals and society (Huppert & So, 2013). This perspective-shifting has inspired many people to conduct research with the new paradigm. Positive psychology, which has been the trigger of the paradigm shift about mental health, advocates well-being as a substitute for a perspective in psychology from which initially focused on disease Bhullar et al. (2014) to a comprehensively perspective-oriented. Likewise, the World Health Organization (WHO, 2005) defines mental health as "a state of well-being in which an individual realizes his or her own abilities, can cope with the normal stresses

of life, can work productively and is able to make a contribution to his or her community". If elaborated, there are three components in the definition, namely (1) well-being, (2) individuals with effective functioning, and (3) effective functioning in the community (WHO, 2005)

Over the past two decades, there has been a strong urge to study various psychological traits and processes that are perceived as positive, that is, those beneficial to well-being (McNulty & Fincham, 2012). It is the reason behind psychological well-being (PWB,) which emerged more than 25 years ago by Ryff, is pointed at overcoming negligence in a positive human functioning formulation which entails implications for psychotherapy (Ryff, 2014). Other influential approaches, regarding wellbeing or positive mental health, require both hedonic and eudaimonic components, comprising a combination of feeling good and functioning well (Huppert & So, 2013).

As an Aristotelianism, Seligman at first suggested that real well-being or happiness consists of three essential elements; comfort, engagement, and meaning. In his following journey, Seligman appended two more elements, encompassing relationships and achievements (Forgeard et al., 2011; Seligman, 2011). According to Seligman, five important elements (positive emotions, engagement, relationship, meaning, accomplishment), or PERMA for short, are the best achievements that humans will pursue themselves (Seligman, 2011) and contribute to the definition of well-being. The concept of well-being expressed by Keyes et al. (2002) also combines elements of feeling and functioning. Specifically, Keyes' measures the combination of hedonic or emotional well-being (happiness or life satisfaction) with Ryff's six eudaimonic dimensions of psychological well-being (Huppert & So, 2013).

Most researchers believe that every individual requires both hedonia and eudaimonia to grow (Huta, 2015). Hedonia and eudaimonia are neither contradictory nor independent, but both are complementary psychological functions (Huta, 2015).

Even though the positive psychology approach, which is the umbrella for psychological well-being, is still relatively new, it has called forth the interest of many young researchers to conduct various researches for the purposes of theses and dissertations. This fact is evidenced by 170 studies conducted by students from four universities in Java (Jatinangor, Bandung, Depok, and Yogyakarta) covering the topic of positive psychology, in the last 10 years (Ginting et al., 2018). This fact also supports the great contribution of positive psychology to the development of psychology in Indonesia.

Psychological well-being (hereinafter referred to as PWB), is one of the concepts in positive psychology that has been widely studied. The steps for measuring PWB are following these dimensions: (1) the extent to which a person feels that his or her life has meaning, purpose, and direction (purpose in life); (2) whether a person views himself or herself as able to live according to his personal beliefs (autonomy); (3) the extent to which a person is able to take advantage of his or her talents and potential (personal growth); (4) how well one's ability to manage the situation in his or her life (environmental mastery); (5) how deeply connected he or she is in the form of bonds with meaningful people (positive relationships), and (6) knowledge and acceptance of oneself, including awareness of personal limitations (self-acceptance) (Ryff, 2014). Together these six dimensions hone the contrast with previous views on well-being that focused on indicators of feeling good, happy, positive, or life satisfaction (Ryff, 2014). As suggested by Ryan and Deci (2018) that a psychologically good person does not mean free from psychopathology, nor those who are solely happy and satisfied, but those who are able to mobilize and utilize psychological and psychological energy to carry out meaningful activities, especially activities that make the person being part of the activity and are therefore motivated to carry out such action.

In Ryff's PWB model, to determine high or low PWB, one can use absolute norms or group

norms. The use of group norms is more commonly used in psychology research in Indonesia. In fact, the use of group norms is not suitable for research with small respondent numbers (Ginting et al., 2018). Group norms in a test are based on the distribution of scores obtained by several predetermined individual samples so that the use of group norms will describe the position of the subject in the population.

Surprisingly, of the six dimensions of PWB that have been extensively studied, the autonomy dimension has always shown its distinguish characteristic findings. For instance, research by Wardani (2015) on the effect of academic hardiness on PWB indicated that the autonomy dimension was not influenced by academic hardiness. Likewise, Wardani's dissertation (2014) probing the strength of the influence of each personality trait (Neuroticism, Openness, Conscientiousness, Agreeableness, and Extraversion) on the PWB dimensions showed that the influence of the trait strength on the autonomy dimension obtained the lowest number, which was in the range of 0.661 - 0.665, compared to the other five dimensions of 0.756 - 0.878 range. The research by Sagone and Elvira De Caroli (2014) discovered that the dimensions of psychological well-being (except autonomy) were positively related to commitment, control, and challenge. If PWB is associated with coping strategies, it was found that autonomy, environmental mastery, personal growth, positive relations with others, and self-acceptance were negatively correlated with the avoidance strategy; on the other hand, autonomy, environmental mastery, personal growth, and self-acceptance were positively correlated with problem-solving coping (Sagone & Elvira De Caroli, 2014).

Research results on PWB in Indonesia are in line with the aforementioned explanation, for example, Saraswati and Teja (2018) who examined employee PWB in Java revealed that the average PWB of employees was high but the dimensions that the lowest was Autonomy. Research by Kurniasari et al. (2019) regarding the description of students' psychological well-being indicates that the aspects of autonomy and personal development had the lowest level of accomplishment. In addition, the PWB study on post-stroke patient caretakers conducted by Lestari (2018) obtained that the participants' autonomy dimension was low. Likewise, a study by Rahmadhani (2015) on PWB on Female Prisoners in Prison Class IIA Sukamiskin, Bandung, found that autonomy was the dimension with the lowest degree compared to other dimensions. Marsha and Nurpatria (2018) in their research on PWB among women who married at an early age due to poverty proved similar results that all participants showed limitations in terms of autonomy due to the dominant role of a husband in the family life.

Autonomy refers to a person's ability to self-determination and independence; able to withstand social pressures and think and act according to their own desires and ways; able to regulate behavior according to the internal assessment framework; and evaluate self on personal standard-based (Ryff, 2014). In contrast, individuals with low autonomy are very concerned with the expectations and judgments by others; relying on others to make important decisions; adapt to social pressures to think and act in certain ways.

The concept of autonomy in Ryff's theory, as aforementioned, may provide an understanding that is unfitting if it is adapted to Indonesian culture which highlights deliberation, togetherness, and harmony. Autonomy in a conceptual sense based on the framework of personal internal judgment is almost impossible to find. In line with this, if PWB studies often use group norms, meaning that most of the respondents' scores fall into the high category. For example, if the PWB has a 6 (six) scale, the minimum score is 1 (one) and the maximum score is 6 (six), so the median is 3.5 (three point five). Respondent of a score less than or below 3.5 (three point five) will be categorized as a person who has a low PWB, and those who obtain a score more than or above 3.5 (three point five) will be categorized as high PWB. However, in the autonomy score, it is possible to find a floor

effect in the research results, which shows a low score so that respondents are categorized as less autonomous.

On the other hand, the use of absolute norms frequently cannot represent the picture of PWB in Indonesia. In her model, Ryff took foreigners (western culture) as respondents who are not necessarily in accordance with Indonesian culture. It can be seen from many studies on PWB that describe low PWB symptoms in the phenomena under the study but the research results show the opposite fact. Such circumstances may be emerged due to differences in the dimensions of people's lives in different countries. Therefore, this research specifically focuses on identifying the profile of autonomy dimension in Indonesia using the Ryff model, as well as creating group norms from the measuring instrument for autonomy dimension.

METHOD

This study will examine the features of the autonomy dimension in Indonesia. The research designs used are meta-analysis and confirmatory factor analysis. Meta-analysis is a common research method used to re-analyze existing research data. Prevailing research results (student theses) were combined and reprocessed in a more comprehensive manner. Furthermore, the lists of questions from the questionnaire used in these theses were retested using confirmatory factor analysis (CFA). Based on those processes, broadly speaking, this research is divided into two stages; the meta-analysis stage and the CFA stage. In the meta-analysis stage, the data obtained from the results of previous studies were used. In this case, approximately 100 previous studies on PWB with a sample size of around 3,000 respondents. These data were obtained from the students' theses of various universities. Following that, the CFA stage was carried out. At this stage, the research instrument was a questionnaire containing autonomy dimension which was compiled based on Ryff's theory of PWB. The following chart describes the procedure of this research:

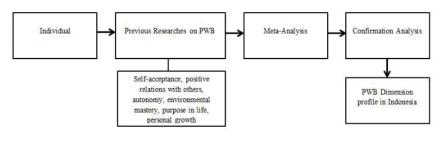


Figure 1. Research Procedure

The PWB questionnaires were distributed to roughly 844 respondents who were in the emerging adulthood category or those in their late teens to 25 years old (Santrock, 2011). Participants who are in the emerging adulthood age range were chosen since it is following Arnett (2006) that the main criteria for emerging adults are individuals who must accept and assume responsibility for themselves, individuals who are able to make decisions independently, and individuals who are building independence financially. It signifies that emerging adulthood is full of developmental tasks that require one to rely on independence as a preparation to become a full-fledged adult.

The reliability test of the research measurement instrument employed Cronbach's Alpha

while the validity of the tool relied on construct and content validity.

The data was processed by means of statistical analysis of two stages, comprising the metaanalysis stage and the confirmatory analysis stage. At the meta-analysis stage, data processing administered descriptive statistics. In this stage, mean and standard deviation of each dimension and overall become the basis for constructing autonomy norms. In the CFA stage, data processing applied factor and correlation analysis. During this stage, testing was conducted to determine whether the autonomy dimension had been represented accurately or not.

RESULTS AND DISCUSSION

The PWB studies collected were 112 quantitative studies. Of the 112 studies, 57.14% could not be used for the purposes of meta-analysis as they did not attach research data and/or they had inaccurate research premises. Therefore, the studies whose data could be analyzed were 48 studies, conducted in the course of 2009-2018. Given these 48 studies, it was obtained 2,574 individual data (mean age = 34.55, SD = 17.71; female = 69.8%). Most of the respondents had a high school education background (31.9%) and 56% of respondents were unmarried.

Following data collection, in general, each study had a small sample size with an average of 54 samples/study. With this small sample size per a study, factor analysis could not be performed. Therefore, data processing of meta-analysis utilized frequency distribution and non-parametric statistics to obtain a profile of autonomy dimension in Indonesia.

This data processing began with generalizing the data range. For the most part, the research range applies a scale of 1-6. However, some studies take advantage of different Likert scale ranges, such as 1-4 or 1-5. Thus, for all prevailing data to have the same weight, weighting was carried out so that all data would be in the range 1-6. It was completed by converting the existing scale ranges. In principle, the range 1-6 is the same as the range 1-4, in the sense that the score 4 and the score 6 have the same concept (maximum score) and 2.5 and 3.5 also have the same score (mean). Therefore, arithmetic calculations for scale adjustments from 1-4 to 1-6 were conducted using the following formula: [(score-1 x 5/3) + 1]; as well as for a scale of 1-5 [(score-1 x 5/4)+1]. With this calculation, a weighted score of 3 on a scale of 1-4 will have a weighted score of 4.3 on a scale of 1-6. After that, the data normality test was done. Based on the normality test, it was found that the autonomy dimension had an abnormal distribution so that all data processing would use nonparametric statistics for the PWB dimension (Table 1). Overall, in Table 1, when compared with the scores of other PWB dimensions, the autonomy dimension showed a lower score (mean=3.873, SD=.773) from a score range of 1-6. This finding is in line with previous studies by Saraswati and Teja (2018); Kurniasari et al. (2019); Lestari (2018); Rahmadhani (2015) as well as Marsha and Nurpatria (2018).

Description of PWB Dimension							
Dimension	Min	Max	Median	Mean	SD		
Self-Acceptance	1	6	4.071	4.035	.731		
Positive Rel. with Others	1	6	4.364	4.308	.803		
Personal Growth	1	6	4.452	4.370	.809		
Environmental Mastery	1	6	4.250	4.206	.746		
Purpose in Life	1	6	4.308	4.249	.799		
Autonomy	1	6	3.884	3.873	.773		

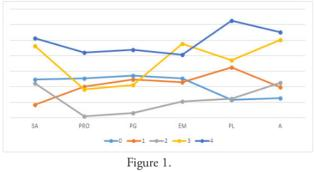
Ta	ble	1.	

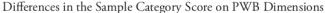
The analysis in Table 1 was proceeded by comparing the scores between dimensions to see the distribution of scores. Friedman-test showed that each PWB dimension had a significantly different score (sig. < .001). It indicates that the PWB autonomy dimension was significantly different from the other dimensions.

Subsequently, a correlational analysis was conducted between demographic data (gender) and the autonomy dimension (Table 2). The results showed gender differences, that male and female had different PWB scores on autonomy (sig. < .000). In this case, male respondents were more likely to have higher autonomy scores. This finding corresponds to Perez's (2012) study of gender differences in PWB among students at the Filipino College. Perez (2012) found that all participants showed low scores on autonomy. But specifically on the autonomy dimension, male students exhibited significantly higher scores than female students. In addition, the results of this study correlate with the research of Li et al. (2015) which examined gender differences in PWB, discovering that females had significantly lower independence scores than males.

Table 2.					
Gender Differences in Autonomy Dimension					
Gender	Mean Diff	SD	sig		
Difference Score	.198	.048	.00		

To obtain a further picture of the research, it was found that in general, PWB research was carried out on several sample categories, which are the general population, the population experiencing social rejection, the population experiencing crisis, the population experiencing conflict (support vs. demands), and population more likely to be positive. Therefore, each research sample was included in one of these categories. Then, a differential analysis was carried out on the dimensions of PWB with sample categories. The Kruskal-Wallis test proved that, in general, five sample categories had different degrees of autonomy in the PWB dimension.





Note. 0 = general populatio; 1 = population experiencing social rejection; 2 = population experiencing crisis; 3 = population experiencing conflict (support vs. demands); 4 = population more likely to be positive; <math>l SA = self-acceptance; PRO = Positive Relationship with Others; PG = Personal Growth; EM = Environmental Mastery; PL = Purpose in Life; A = Autonomy.

An illustration of the difference in scores for each sample category on each dimension is presented in Figure 1. Figure 1 displays that autonomy scores in populations experiencing crisis and populations experiencing conflict inclined to be higher than scores in other PWB dimensions. The opposite situation was discovered in the general population, revealing that autonomy scores

appeared to be lower than scores of other dimensions. The group experiencing social rejection had a higher autonomy score than the scores of other dimensions. These findings confirm the results of Maryam's (2013) qualitative study regarding PWB in transgender women that two participants under the research demonstrated autonomy in terms of initiative, decision making, and finance. Furthermore, the research of Sanchez et al. (2016) found that the preliminary findings of frequent discriminatory treatment, stigmatization, and minorities could help individuals to regain autonomy in the process so as to improve psychological well-being.

From Figure 1, it can be determined that the autonomy dimension in the 5 (five) sample categories shows that samples with general categories (such as students, employees) with no peculiarities description of individual conditions appeared to have lower autonomy than other psychological well-being dimensions. This fact is understood since individuals without peculiarities very rarely experience confrontation in the environment, making their autonomy is less developed. A different situation is displayed by groups experiencing crisis and experiencing conflict. Crisis and conflict can expose individuals to frequent confrontations with those around them. A high frequency of confrontation may increase the autonomy of the individual in this group.

A critical review of the autonomy scale findings on one of the PWB dimensions based on exploratory factor analysis (EFA) of all samples more than 59 found that the vast majority of autonomy scale coped two or three sub-dimensions, implying that autonomy is not unidimensional as what has been assumed theoretically. To validate these findings, re-testing was carried out through a questionnaire constructed after completing the meta-analysis phase, and then the data were recollected using a new instrument. Moreover, regardless of autonomy is a dimension of PWB that plays an important role in human life in general, considering that Indonesian society does not adhere to an individualistic cultural orientation, it would be better if autonomy dimension is categorized as a dimension whose existence is needed but not the principal one. To ensure, interdependence factor (counter-A) needs to be performed.

Table 3 indicates that there was a positive relationship between autonomy and age (P = .255, sig < .001). These findings correspond with the research results of Springer et al. (2011) that the autonomy dimension might change along with increasing age.

Table 3.				
Correlation between autonomy and age				
A	Р	Sign		
Autonomy and Age	.255	.000		

Subsequently, a psychological well-being measurement instrument was examined (autonomy as one of the dimensions being tested) and proposed a standard measurement instrument according to circumstances in Indonesia. Researchers re-collected data on students with the number of PWB items equivalent to the original text, including 84 statement items. The data collection was done on the ground that the sample in data collection from previous studies was considered to have a small sample per a study, hence factor analysis could not be carried out.

The next data collection was applied in two stages as a method to determine the Test-Retest Validity and Reliability of measurement instruments. In the first stage, the test was conducted on 151 respondents, and 84 students in the second stage of the same respondents as the first stage. So, respondents that could be used in the validity and reliability test-retest stage were 84 respondents. With n = 84 respondents, each statement item was correlated with the same statement in the second data collection (two weeks after the first data collection). Initially, each PWB dimension had a 14-

e-ISSN: 2541-450X p-ISSN: 0854-2880

item statement. After processing the data, the number of reliable statement items in each dimension ranged from 8-14 statement items, which is shown in Table 4.

Based on the aforementioned data, 8 (eight) statements with the highest correlation index were used for the second data collection (n = 844). The purpose of this data collection is to perform factor analysis (EFA and CFA) on psychological wellbeing variable. The number of statement items with good discriminating power in each dimension ranged from 6-8 statements. Therefore, 6 (six) statements with the highest factor loading were selected.

No Items	Corr	Sig	Item Statement (items)	Result
aut01	.350	.002	Sometimes I intentionally change my behavior or opinion according to the behavior and opinions of others	Used
aut02	.538	.000	I am not afraid of conveying my opinion, even against others' opinions	Used
aut03	.214	.064	My decisions do not depend on what other people do	Not Used
aut04	.564	.000	I don't really care about other's opinion about me	Used
aut05	.480	.000	Do what I want is more important than being accepted by others	Used
aut06	.573	.000	I give up frequently when others put pressure on me	Used
aut07	.348	.002	I can't be forced to do something I don't like	Not Used
aut08	.440	.000	It's more important to be accepted by others than defending my opinion alone	Used
aut09	.452	.000	I believe in my opinion, even against the general opinion	Used
aut10	.323	.005	It's difficult to express a controversial opinion	Not Used
aut 11	.366	.001	Oftentimes I change my decision if my relatives and friends don't support my decision	Used
aut12	.113	.335	Social demands don't affect the way I think and behave	Not Used
aut13	.325	.004	Oftentimes I think about how others value my life decision	Not Used
aut14	.349	.003	My self-evaluation is based on what I consider as important, without others' demands	Not Used

Table 4. Validity and Reliability of Autonomy Dimension

Table 4 lists the items from the autonomy dimensions which are "Used" and "Not Used." It is worth noting that the used or not used items from the autonomy dimension could not be directly related to the sample category (as shown in Figure 1). The "Not Used" items represent general content, namely content that people generally regard autonomy, such as "decisions do not depend on what other people do", or "it is difficult to express a controversial opinion."

After carrying out EFA on the autonomy dimension, the next step was conducting CFA on the autonomy dimension. The EFA of each dimension is described in Table 5.

Table 5 shows the results of the EFA test from the autonomy dimension. Based on the results of the exploratory factor analysis (EFA) the statement items (items) of the autonomy dimension have provided preliminary evidence that this instrument is valid and has positive (+) and negative (-) factor loading simultaneously. This preliminary evidence supports that the statement items of the autonomy dimension can be differentiated into positive factors as well as negative factors.

e-ISSN: 2541-450X p-ISSN: 0854-2880

Indigenous: Jurnal Ilmiah Psikologi 2021 6(2) 25-36

	20	121	ι,	6	(2)	١,	25-36
-							

				Table 5.	
		EFA	Results	of Autonomy Dimension	
Dimension (<i>a</i> Cronbach)	Cumulative %	Factor	Items	Statement	Fac. Loading
Autonomy .450	55.38	Aut +	Aut02	I am not afraid of conveying my opinion, even against others' opinions	.754
			Aut 05	Do what I want is more important than being accepted by others	.688
Dimension (<i>a</i> Cronbach)	Cumulative %	Factor	Items	Statement	Fac. Loading
			Aut09	I believe in my opinion, even against the general opinion	.794
		Aut -	Aut01`	Sometimes I intentionally change my behavior or opinion according to the behavior and opinions of others	.781
			Aut 08	It's more important to be accepted by others	.745
			Aut11	Oftentimes I change my decision if my relatives and friends don't support my decision	.671

The criteria for a good Comparative Fit Index (CFI) is 80%, with an ideal value of > 95%. The CFA results are listed in the table below.

		Table 6.		
]	Results of CFA		
Variable	CFI	TLI	RMSEA	SRMR
Autonomy	.981	.964	.038	.031
Psychological Wellbeing	.965	.942	.102	.029

Results of data processing on 844 respondents found that the score of "the ability not to depend on others, and thoughts and actions that are not affected by social pressure" (autonomy) shows the lowest means score. This result corresponds with the findings in stage 1, which has been presented in Table 1, with the result that the mean of autonomy was the lowest compared to other dimensions.

Table 7.					
Mean	of Auton	omy and o	ther PWB I	Dimensions	
Variable	Ν	Min	Max	Mean	SD
Autonomy	840	1.63	6.00	3.50	.61
Environmental Mastery	840	1.88	6.00	4.04	.70
Personal Growth	839	2.34	6.00	4.28	.71
Purpose in Life	840	1.33	6.00	4.21	.72
Positive Relation	840	2.00	6.00	4.13	.71
Self-Acceptance	840	1.34	6.00	4.17	.77
PWB	839	2.31	5.97	4.05	.53

Table 8 describes the norms for the autonomy dimension in the emerging adulthood respondents according to the results of descriptive data processing:

Table 8.							
1	Norms (The Emerging Adulthood)						
Dimension	Low	Enough	High				
	< M-SD	M-SD s/d M+SD	> M+SD				
AUT	< 2.89	2.89 - 4.11	> 4.11				

CONCLUSION

This research has resulted in the standardization of measurement instrument for autonomy dimension that can be used for emerging adulthood (19-25 years) in Indonesia. Autonomy norms have been successfully compiled based on the mean and standard deviation of each dimension. The results of the EFA on the autonomy dimension recommended 6 (six) statements with the highest factor loading, comprising 3 (three) positive and negative statements, respectively. From the profile of PWB dimensions, autonomy is the dimension with the lowest mean score. The finding of the lowest score on the autonomy dimension confirms the findings of previous studies.

As customary, this research entails weaknesses. The main weakness comes from the data on the results of theses that have been collected as initial data for meta-analysis. Regardless of the PWB measurement instrument used is a standard measurement instrument constructed by Ryff (2014), consisting of 84 statement items, the non-uniform interpretation techniques, heterogeneous age, and education of research respondents allow the initial research data for meta-analysis for further study.

Autonomy in the context of Indonesian participants does not yet fully reflect individuals who are completely independent of the environment, but individuals who at a certain level wish to express different opinions but still take into account the harmonious relationship with the people around them.

Likewise, even though there is a multidimensional indication of the autonomy dimension, it still requires further and comprehensive studies to confirm it.

REFERENCES

- Arnett, J. J. (2006). Emerging adulthood: Understanding the new way of coming of age. In Emerging adults in America: Coming of age in the 21st century. (pp. 3–19). US: American Psychological Association. https://doi.org/10.1037/11381-001
- Bhullar, N., Hine, D. W., & Phillips, W. J. (2014). Profiles of psychological well-being in a sample of Australian university students. *International Journal of Psychology*, 49(4), 288–294. https://doi.org/10.1002/ijop.12022
- Forgeard, M. J. C., Jayawickreme, E., Kern, M. L., & Seligman, M. E. P. (2011). Doing the right thing: Measuring well-being for public policy. *International Journal of Wellbeing*, 1(1), 79– 106. https://doi.org/10.5502/ijw.v1i1.15

- Ginting, H., Bangun, Y. R., Febriansyah, H., Setiawan, B., Lee, B., & Frissilia, G. (2018). Developing customized employee engagement measure in an Indonesian large company: Procedure, validity, and reliability. *International Journal of Business and Applied Social Science*, 4(6), 1–18. Retrieved from https://papers.srn.com/sol3/papers.cfm?abstract_id=3205829
- Huppert, F. A., & So, T. T. C. (2013). Flourishing across Europe: Application of a new conceptual framework for defining well-being. *Social Indicators Research*, 110(3), 837–861. https://doi. org/10.1007/s11205-011-9966-7
- Huta, V. (2015). An overview of hedonic and eudaimonic well-being concepts. In L. Reinecke & M. B. Oliver (Eds.), *Handbook of media use and well-being* (Ed.1, p. 20). UK: Routledge. Retrieved from https://www.researchgate.net/publication/292134516_An_overview_of_ hedonic_and_eudaimonic_well-being_concepts
- Keyes, C. L. M., Shmotkin, D., & Ryff, C. D. (2002). Optimizing well-being: The empirical encounter of two traditions. *Journal of Personality and Social Psychology*, 82(6), 1007–1022. https://doi.org/10.1037/0022-3514.82.6.1007
- Kurniasari, E., Rusmana, N., & Budiman, N. (2019). Gambaran umum kesejahteraan psikologis mahasiswa. Journal of Innovative Counseling: Theory, Practice, and Research, 3(2), 52–58. Retrieved from https://journal.umtas.ac.id/index.php/innovative_counseling/article/ view/564
- Lestari, R. (2018). *Psychological well-being caregiver insan pasca stroke* (Bachelor's thesis, Universitas Mercu Buana Yogyakarta, Yogyakarta). Retrieved from http://eprints.mercubuana-yogya. ac.id/3516/
- Li, R.-H., Kao, C.-M., & Wu, Y.-Y. (2015). Gender differences in psychological well-being: tests of factorial invariance. *Quality of Life Research*, 24(11), 2577–2581. https://doi.org/10.1007/ s11136-015-0999-2
- Marsha, I., & Nurpatria, I. (2018). Psychological well being of girls who married early because of poverty. Jurnal Ilmiah Psikologi Manasa, 7(1), 26–34. Retrieved from http://mx2.atmajaya. ac.id/index.php/Manasa/article/view/146/334
- Maryam, S. (2013). Potret kesejahteraan psikologis (psychological well-being) waria anggota IWAMA (Ikatan Waria Malang) [Bachelor's thesis, Universitas Islam Negeri Maulana Malik Ibrahim, Malang]. Retrieved from http://etheses.uin-malang.ac.id/1788/
- McNulty, J. K., & Fincham, F. D. (2012). Beyond positive psychology? Toward a contextual view of psychological processes and well-being. *American Psychologist*, 67(2), 101–110. https:// doi.org/10.1037/a0024572
- Perez, J. a. (2012). Gender difference in psychological well-being among Filipino college student samples. *International Journal of Humanities and Social Science*, 2(13), 84–93.
- Rahmadhani, V. (2015). S*tudi deskriptif mengenai psychological well-being pada narapidana wanita di Lapas Sukamiskin kelas IIA kota Bandung* [Bachelor's thesis, Universitas Kristen Maranatha, Bandung]. Retrieved from http://repository.maranatha.edu/15752/
- Ryan, R. M., & Deci, E. L. (2018). Self-determination theory. Basic psychological needs in

motivation, development and wellness. In *Revue québécoise de psychologie*. New York: Guilford Press. Retrieved from https://www.guilford.com/books/Self-Determination-Theory/Ryan-Deci/9781462538966

- Ryff, C. D. (2014). Psychological well-being revisited: Advances in the science and practice of eudaimonia. *Psychotherapy and Psychosomatics*, 83(1), 10–28. https://doi. org/10.1159/000353263
- Sagone, E., & Elvira De Caroli, M. (2014). A correlational study on dispositional resilience, psychological well-being, and coping strategies in university students. *American Journal of Educational Research*, 2(7), 463–471. https://doi.org/10.12691/education-2-7-5
- Sanchez, D. T., Himmelstein, M. S., Young, D. M., Albuja, A. F., & Garcia, J. A. (2016). Confronting as autonomy promotion: Speaking up against discrimination and psychological wellbeing in racial minorities. *Journal of Health Psychology*, 21(9), 1999–2007. https://doi. org/10.1177/1359105315569619
- Santrock, J. W. (2011). Life-span development (ed.13). New York: McGraw-Hill.
- Saraswati, K. D. H., & Teja, J. (2018). Psychological well-being of employees in Java, Indonesia. Jurnal Muara Ilmu Sosial, Humaniora, dan Seni, 2(2), 597. https://doi.org/10.24912/ jmishumsen.v2i2.1704
- Seligman, M. E. P. (2011). Flourish: A visionary new understanding of happiness and well-being. New York: Simon & Schuster.
- Springer, K. W., Pudrovska, T., & Hauser, R. M. (2011). Does psychological well-being change with age? Longitudinal tests of age variations and further exploration of the multidimensionality of Ryff's model of psychological well-being. *Social Science Research*, 40(1), 392–398. https:// doi.org/10.1016/j.ssresearch.2010.05.008
- Wardani, R. (2014). Kesejahteraan psikologis dan traits kepribadian pada Ibu empty-nester di Kota Bandung. *Humanitas*, 1(1), 29–44. Retrieved from http://repository.maranatha.edu/id/ eprint/14256
- Wardani, R. (2015). Traits kepribadian, spiritualitas, dukungan emosional pasangan dan pengaruhnya terhadap kesejahteraan psikologis ibu penghuni "sarang kosong" di Kota Bandung. *Indonesian Journal of Applied Sciences*, 5(2), 87–92. https://doi.org/10.24198/ ijas.v5i2.16661
- World Health Organization. (2005). Promoting mental health: Concepts, emerging evidence, practice. WHO. Retrieved from https://www.who.int/mental_health/evidence/en/ promoting_mhh.pdf

Meta-Analysis of Dimension of Autonomy on the Psychological Well-Being Measurement in Indonesia

ORIGINA	ALITY REPORT				
SIMILA	0% ARITY INDEX	9% INTERNET SOURCES	5% PUBLICATIONS	5% STUDENT P	APERS
PRIMAR	Y SOURCES				
1	journals. Internet Source	ums.ac.id			3%
2	link.sprir	•			2%
3	pubs.scie	epub.com			1 %
4	reposito	ry.canterbury.a	c.uk		1%
5	Submitte Student Paper	ed to Kaplan Un	iversity		1%
6	Submitte Student Paper	ed to University	of Southampt	on	<1%
7	Submitte Student Paper	ed to Bird Colle	ge of Performir	ng Arts	<1%
8	Individua	gonari. "Which ally and Socially r? A Cross-Cultu	Happier and	Make us	<1%

Development Analytical Model", Journal of Happiness Studies, 2015 Publication

9	Park, Hyun-joo, and Dae Yong Jeong. "Psychological well-being, life satisfaction, and self-esteem among adaptive perfectionists, maladaptive perfectionists, and nonperfectionists", Personality and Individual Differences, 2015. Publication	<1 %
10	www.karger.com	<1%
11	Mahdi Khasmohammadi, Sara Ghazizadeh Ehsaei, Wouter Vanderplasschen, Fariborz Dortaj et al. "The Impact of Addictive Behaviors on Adolescents Psychological Well- Being: The Mediating Effect of Perceived Peer Support", The Journal of Genetic Psychology, 2019 Publication	<1 %
12	CORE.ac.uk Internet Source	<1%
13	docplayer.net Internet Source	<1%
14	psihologijanis.rs Internet Source	<1%
	pure.uvt.nl	

Internet Source

15

16	www.mdpi.com Internet Source	<1 %
17	www.rsisinternational.org	<1 %
18	"Well-Being Research in South Africa", Springer Science and Business Media LLC, 2013 Publication	<1%

Exclude quotes	Off	Exclude matches	Off
Exclude bibliography	On		